

Quality, Comfort & Ergonomic Patient Positioning





### TABLE OF CONTENTS

OAKWORKS® Medical designs and manufactures c-arm imaging tables, ergonomic ultrasound tables, spinal positioning systems, portable treatment tables and accessories that provide comfortable and optimized positioning for patients during medical procedures, therapeutic manipulation or diagnostic treatments.

### FOR MORE INFORMATION

Visit www.oakworksmed.com

C-ARM IMAGING TABLES	5			 	 		 		. I <i>-</i> 7
CFPM400				 	 		 		. 1-2
CFPM100				 	 		 		3
CFPMFXH				 	 				4
DTPM300				 	 		 		5
C-ARM IMAGING	ACCE	SSOF	RIES	 	 				. 6-7
PAIN MANAGEMENT PC	SITIO	NIN	G	 	 			8	3-16
SPINE POSITIONI	NG SY	STEN	1	 	 		 		9-16

ULTRASOUND TABLES
OAKWORKS MULTI-SPECIALTY
OAKWORKS WOMENS IMAGING
OAKWORKS GENERAL 3 SECTION TOP 21
OAKWORKS GENERAL WITH FOWLER
OAKWORKS GENERAL RECTANGULAR TOP 23
OAKWORKS ECHOCARDIOGRAPHY TABLE 25
OAKWORKS VASCULAR TABLE WITH FOWLER 26
OAKWORKS VASCULAR TABLE RECTANGULAR TOP 27
FEATURES28-30
STOOLS

### CFPM400

### 4 Movement Table



view online video www.oakworksmed.com

### IN STOCK PRODUCT

Visit www.oakworksmed.com for pricing.

- Best Adjustable Height Range 26"- 44" Industry's Lowest
- 56" Metal Free Imaging Space
- Cost Effective 4 Movement Table
- 500 lbs. Patient Weight Capacity
- 4 Year Warranty



6" ADJUSTABLE T-RAIL CLAMP

The adjustable T-Rail clamp is available for an additional charge and can be positioned along the grooved table top edge. Clamp is also removable.



### PRODUCT SPECS

PATIENT WEIGH	IT CAPACITY	500 lb. (227kg.)
CARBON FIBER	TOP 22'' × 84	" (56cm × 213cm)
MOTION I	height range 26'' - 44	" (66cm x 112cm)
MOTION 2	10'' (12cm)	Longitudinal Travel
MOTION 3	Trendelenl	ourg tilt +/ -12°/15°
MOTION 4		lateral tilt +/ -15°
CONTROLS	I foot (motion I), I	hand (motion 2 thru 4)
TABLE WEIGHT		498 lbs. (226 kg.)

### WARRANTY

· Frame, Understructure, Upholstery, and Padding - 4 years · Electrical & moving parts - 3 years parts, I year labor

CERTIFICATIONS FDA listed, cETL approved, CE marked







### **INCLUDED ACCESSORIES:**

### **Patient Safety Strap**

Adjustable Velcro® strap to help immobilize the patient during anesthesia and surgery.

I" Radiolucent Table top pad (2" pad is optional)

### **3 Cranial Positioning Pads**

The three pads provide versatile support in supine and prone positions.

- 2" (5 cm) thick x 12" (31 cm) (square)
- 4" (10 cm) thick × 12" (31 cm) (square)
- · Crescent face rest pad

see table features on next page





### CFPM400

### 4 Movement Table Features

The Oakworks® CFPM400 C-Arm Imaging Table is the most cost effective solution for a 4 movement imaging table in the mobile imaging table market. Incorporating Oakworks® brand reputation for quality & reliability, the CFPM400 is designed to accommodate mobile c-arm and ceiling suspended imaging systems. It's dynamic height range of 26" to 44" accommodates low height patient wheelchair transfers to maximum height c-arm requirements for full lateral imaging. Mounted on a low profile base, this mobile table can be secured via independently locking casters and provides 56" of metal free imaging area. The CFPM400 is FDA listed, cETL approved and CE marked.



Motion 1

HEIGHT RANGE 26"- 44"



TRENDELENBURG TILT +12°/-15°





LATERAL TILT +/-15°

### RECTANGULAR TOP OPTION

The rectangular top is wider and shorter (24"x80", 61cm-203 cm) than the integrated headrest top providing greater flexibility to customize the configuration of our imaging tables to better meet the patient positioning needs of any medical imaging facility.

The three cranial positioning pads are not included with this option.







### IN STOCK PRODUCT

Visit www.oakworksmed.com for pricing.



The Oakworks® CFPM100 C-Arm Imaging Table uses our robust single tower lift system to create this 500 lbs patient weight capacity table. This cost effective 22" x 84" carbon fiber table is ideal for large patient care in pain management practices, surgical centers, and other multi-disciplinary medical facilities that do not require 2, 3 or 4 table movements. The 22" - 40" adjustable electric height range is the lowest in the mobile imaging table market and promotes safe and secure wheelchair transfer. Accessories included: 1" radiolucent table top pad (2" pad is optional), 1 crescent face pad, 2 supine cranial pads and 1 padded safety strap. See page 1 for pad and strap descriptions.

> ADJUSTABLE HEIGHT RANGE Table height range of 22"- 40"

**INDUSTRY'S LOWEST!** 

MOTION I

**CONTROLS** 

WARRANTY

**TABLE WEIGHT** 

The adjustable T-Rail clamp is available for an additional charge and can be positioned along the grooved table top edge. Clamp is also removable.



22" W x 84" L (56cm x 213cm)

I foot (motion I)

343 lbs. (156kg.)

height range 22" - 40" (56cm × 102cm)

· Frame, Understructure, Upholstery, and Padding - 4 years · Electrical & moving parts - 3 years parts, I year labor

CERTIFICATIONS FDA listed, cETL approved, CE marked











# D N D D N D N D D

### **CFPMFXH**

### IN STOCK PRODUCT

Visit www.oakworksmed.com for pricing.

- Best value in full carbon fiber top design
- 500 lb. Patient Weight Capacity
- 56" of Metal Free Imaging Area
- 4 Year Warranty



The Oakworks® CFPMFXH Fixed Height C-Arm Imaging Table incorporates Oakworks brand reputation for high quality and reliability into this cost effective table designed to accommodate mobile and ceiling suspended C-Arm systems. The CFPMFXH is offered in a standard height of 37" with custom height options available in one inch increments from 31" to 36". This mobile carm imaging table has a 500lbs patient weight capacity and provides all of the basic features required for successful pain management image-guided procedures. The integrated head rest carbon fiber top features a 56"(142cm) metal free imaging area for maximum C-Arm efficiency. The table is mounted on a low profile base and can be moved easily from room to room and secured with 4 locking casters. Included with every table are a 1" radiolucent table top pad (2" pad is optional), 1 crescent face rest pad, and 2 supine cranial pads. See page 1 for pad descriptions.



6" ADJUSTABLE T-RAIL CLAMP

The adjustable T-Rail clamp is available for an additional charge and can be positioned along the grooved table top edge. Clamp is also removable.

### RECTANGULAR TOP OPTION

The rectangular top is wider and shorter (24"x80", 61cm-203 cm) than the integrated headrest top providing greater flexibility.

The three cranial positioning pads are not included with this option.







### DTPM300

### IN STOCK PRODUCT

Visit www.oakworksmed.com for pricing.

### 3 Movement Table



PATIENT WEIGHT CAPACITY

450lbs. (205kg.)

RECTANGULAR POLYCARBONATE TOP

24" (61 cm) W, 78" (198 cm) L

MOTION I height range 24" - 40" (61cm x 102cm)

MOTION 2 23" (56 cm) overall manual travel top

MOTION 3 Trendelenburg tilt +/ -14°

CONTROLS I foot (motion I), I hand (motion I & 3)

TABLE WEIGHT 354lbs. (161kg.)

### WARRANTY

- · Frame, Understructure, Upholstery, and Padding 4 years
- · Electrical & moving parts 3 years parts, I year labor

CERTIFICATIONS FDA listed, cETL approved, CE marked

- Most Cost-effective 3 Movement Imaging Table
- 2 Tower Lift Design
- 40" Open Space Between Towers
- 4 Year Warranty

OAKWORKS® DTPM300 is ideal for pain management treatment centers, surgical centers, and other multidisciplinary medical facilities where a cost effective solution without compromise is needed. Accessories included: 1" radiolucent table top pad (2" pad is optional)

### **MOVEMENTS**








### ACCESSORIES IN STOCK PRODUCT Visit www.oakworksmed.com for pricing.

### CARBON FIBER ARM BOARD



### · 180° range of motion

- Compatible with all tables
- Requires no mounting or attachment hardware slides under table top pad
- Compatible with any model Fluoroscopy Table
- Folds together for safe and compact storage

The Oakworks® Carbon fiber arm board is fully radiolucent with a 180° range of motion. The arm board requires no mounting or attachment hardware and simply slides under the table top pad. This product can be used on any fluoroscopy table and can support arms and feet in a variety of positioning configurations. This unique design allows the product to be folded together for safe and compact storage when not in use.

### FLUORO EXTENI



### Made of radiolucent, polycarbonate material

- Organic shape is conducive to a variety of table placement applications
- 30" long x 23.5" wide x 1/4" thick
- Can be used with any fluoroscopy table
- Inserts under the table top pad

The OAKWORKS® Fluoro Extender is radiolucent and offers extra width only where you need it for greater positioning accuracy with optimum imaging. The Fluoro Extender is inserted under the table top pad. This optional accessory can be used with any Fluoroscopy Table.

ARM HAMMO



### Easily attached to the Integrated Head Rest

Works for people ranging from 5' to 7' tall

Offer your patients optimal comfort without spending a fortune. This unique product will comfortably and easily support your patient's arms when faced down in the prone position. Eliminate altogether, the awkward feeling your patients may experience by not knowing where to place their arms.

### PATIENT SAFET



- Easily adjusted and repositioned with Velcro®
- Durable radiolucent material

The Patient Safety Strap helps eliminate unwanted patient movement and injury during surgical procedures. The strap is easily adjusted to accommodate a variety of patient sizes. It is made of a durable, radiolucent material that is designed for long-wearing use.





### ACCESSORIES IN STOCK PRODUCT Visit www.oakworksmed.com for pricing.

### SIDE LYING POSITIONING SYSTEM



• 6 Piece System: Head Rest, Torso Cushion, Pillow, Adjuster Wedge, Leg Cushion, Strap

No other system on the market is designed specifically to create ergonomically correct support for side lying positions. In development for almost a year with the help of top pregnancy instructors who are very focused on correctly positioning people in the most comfortable way, every detail was considered. Each pad has unique features that insure that the client is properly supported and fits a wide range of body types and sizes. The system also offers the flexibility to be used as a backrest and a seated support. Available in any TerraTouch color.

### OAKWORKS® PRONE PILLOW



- Soft contact surfaces offer exceptional support
- Design has large vent areas for easy breathing
- Low profile reduces cervical extension/flexion

The OAKWORKS® Prone Pillow is an affordable radiolucent solution for both simple prone and supine patient positioning as well as advanced positioning for hi-tech imaging applications. This patented pillow is ideal for basic cranial positioning and contains no metal, making it fully compatible with c-arm imaging systems, CT imaging systems and MRI systems. Oakworks' advanced lower profile design reduces excessive cervical extension/flexion while the resilient platform provides the optimal support needed to ensure your patient stays comfortable, still and compliant throughout treatment. Available in TerraTouch Coal or Heron only.

### BUTTERFLY CUSHIC



- · Great for prone breast, lumbar and neck support
- Allows adjustments of up to 3" in height while the patient is on the table.

This unique bolster inflates to just the right size to provide support and positioning in specific areas of the body. A great addition to the Spine Positioning System, this bolster can ease tender breasts, sore necks and lumbar aches. Designed with dual air chambers to adjust for clients' comfort levels, the air bladders fill to just the right size and shape to meet each client's needs for support and stretch. Use two for simultaneous neck and lumbar support.







### PAIN MANAGEMENT POSITIONING





### IN STOCK PRODUCT

Visit www.oakworksmed.com for pricing.

Package includes everything listed here.





"The Spine Positioning System solves imaging, stability and comfort issues associated with performance of spine procedures. The cervical and thoracic spine

including the cervicothoracic junction can now be visualized in AP, oblique and lateral projections regardless of the patient's body habitus. All posterior approach spine procedures can now be accurately performed as visualization of the necessary anatomic landmarks is possible due to the unique design of the Spine Positioning System."

Paul Dreyfuss, MD

### PRODUCT SPECS

WEIGHT:	30 LBS (14 KG)
FRAME WITH FACE REST (1):	12" × 33.5" (30 × 85 CM)
CRESCENT FACE PAD (1):	12'' (30 CM) DIAMETER
TORSO SUPPORT (1):	5.5" × 16" × 27" (14 × 30 × 58 CM)
SMALL TORSO WEDGE:	2.5" × 16" × 23" (6 × 41 × 58 CM)
LARGE TORSO WEDGE:	3.5" × 16" × 29" (9 × 41 × 74 CM)
ADJUSTER PAD (2):	I'' × 7'' × I2'' (3 × I8 × 30 CM)
ADJUSTER PAD (2):	I" X 8" X 16" (3 X 20 X 41CM)
8" 1/2 ROUND ANKLE BOLSTE	ER: 2" × 8" × 26" (5 × 20 × 66 CM)
8" SEMI-ROUND ANKLE BOLS	TER: 6" × 8" × 26" (15 × 20 × 66 CM)
PADDING:	MEDICAL GRADE
UPHOLSTERY:	TERRATOUCH™ (Coal is standard)
FRAME:	RADIOLUCENT FRAME
WARRANTY · Frame - 2	years · Upholstery and Padding - I year
REGULATORY:	FDA listed, CE marked





## 

### SPINE POSITIONING SYSTEM

### IN STOCK PRODUCT

Visit www.oakworksmed.com for pricing.

The Spine Positioning System is an integral component of the pain management fluoroscopy suite. With this system, procedural set up time is reduced, patient comfort is enhanced, and unwanted movement is minimized. Most importantly, the target anatomy is more readily visualized, which allows the physician to perform spine procedures in a more efficient and secure manner.

OAKWORKS® designed the Spine Positioning System in an effort to achieve the critical balance between optimal imaging and patient comfort. The radiolucent adjustable frame and versatile padding system provide a metal-free imaging support platform capable of quickly positioning a wide variety of patient physiques. The adjustable face rest position provides individualized positioning for all types of cervical procedures and anatomy. The contoured torso support pad is complimented by a host of uniquely shaped and sized adjuster pads and wedges that enable a multitude of positioning combinations for ideal patient comfort and imaging needs for all spinal column procedures.

The Spine Positioning System was designed with the input of experienced interventional spine physicians under the direction of Paul Dreyfuss, MD. An extensive trial period was undertaken such that various modifications were made to accommodate the precise needs of the interventional pain physician and their patients.

### PRIMARY ADVANTAGES OF THE SPINE POSITIONING SYSTEM:

- No metal (radiopaque) components are present under the spine- unobstructed visibility of the entire spine from C0-C1 to the coccyx with all imaging angles (AP, oblique and lateral).
   All radiopaque components are placed proximal to the forehead.
- Adjustment easily made to maximize opening and imaging of the cervico-thoracic junction.
- Secure and easy to use single locking face rest mechanism to adjust cervical flexion, extension and height.
- Torso pad elevation under the chest allows for the shoulders to drop out of the plane of imaging when obtaining a lower cervical and upper thoracic lateral and oblique views.
- Adequate free space under open air face section for aeration, supplemental O2, jaw/face contact as necessary; prevents patient overheating and easy communication with the patient without sound muffling.
- Contoured torso support allows the shoulders to drop yet be adducted/slightly extended next to the body for comfort where they are also less likely to lose position/fall off the fluoroscopic table.

- Current design obviates the need to pull the arms back to the side to obtain imaging of the cervico-thoracic junction; the more comfortable adducted and slightly extended position suffices.
- Adequate adjuster pads to maximize torso build up for larger frame patients.
- Not only for cervical cases; also useful for thoracic and lumbar cases.
- Comfortable for patients with cervical pain when longer duration thoracic and lumbar cases are performed.
- Softer foam under the breasts and shoulders for comfort; firmer central foam for enhanced stability.
- Wider and longer torso pad gives extra support resulting in less sway and improved patient comfort.
- Torso pad with abdominal recess for extra comfort and support.
- All prone positioning needs met with the SPS; no need for additional pillows.
- Very firm adjuster wedges prevent undue compression and loss of the original position.





### THE FOLLOWING SCENARIOS IN FACTITIOUS PATIENTS WILL DEMONSTRATE:

- Various body types using the Spine Positioning System
- Their positioning and specific configurations of the Spine Positioning System used in particular clinical situations
- Various fluoroscopic images of these factitious patients that exemplify the value of the Spine Positioning system

### PATIENT - LIZ

COMPONENTS USED: Platform Frame (1), Crescent Face Cushion (1), Contoured Torso Support Pad (1), Large Contoured Torso Wedge (1), 8" Semi-Round Bolster (1 - not pictured)



SPS set up for Liz shown here

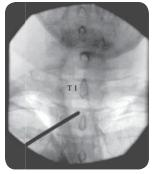




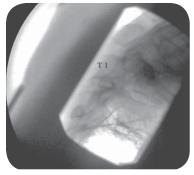
Liz in the SPS while obtaining an AP image of the upper thoracic spine.



Liz in the SPS while obtaining a lateral image of the upper thoracic spine.



AP image visualizing the T1-2 interlaminar space.



Lateral image primarily through the C7—T2 segments.



Contralateral oblique showing the upper thoracic facet joints.





### IN STOCK PRODUCT

Visit www.oakworksmed.com for pricing.

### PATIENT - CARL

COMPONENTS USED: Platform Frame (1), Crescent Face Cushion (1), Contoured Torso Support Pad (1), Small Contoured Torso Wedge (1), 7" x 12" Rectangular Adjuster Pad (1), 8" x 16" Rectangular Adjuster Pad (2), 8" Semi-Round Bolster (1 - not pictured)

NOTE: Additional adjuster pad is placed under the lumbar spine to reduce lordosis.

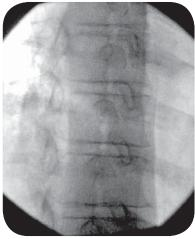


Carl in the SPS while obtaining an AP image of the mid-thoracic spine

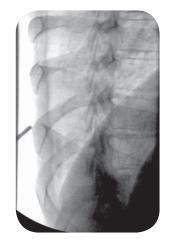


AP image of the midthoracic spine for planning the trajectory for a left thoracic facet injection





Right thoracic oblique image to visualize the trajectory for a transforaminal injection



Contralateral oblique showing the trajectory for targeting the mid-thoracic facet joint







### IN STOCK PRODUCT

Visit www.oakworksmed.com for pricing.

### PATIENT - JANE

COMPONENTS USED: Platform Frame (1), Crescent Face Cushion (1), Contoured Torso Support Pad (1), Large Contoured Torso Wedge (1), 8" Semi-Round Bolster (1 - not pictured)



SPS set up for Jane shown here





Jane in the SPS while obtaining a lateral image of the cervical spine.



The lower cervical interlaminar spaces are seen without visualization of the mandible over the target interspaces



Lateral collimated image of the cervical spine. The C6-7-T1 interspaces are appreciated for all posterior approach cervical procedures such as interlaminar epidural steroid injections, facet injections, medial branch blocks and medial branch radiofrequency neurotomy.





### IN STOCK PRODUCT

Visit www.oakworksmed.com for pricing.

### PATIENT - ALICIA

COMPONENTS USED: Platform Frame (1), Crescent Face Cushion (1), Contoured Torso Support Pad (1), Small Contoured Torso Wedge (1), 7" x 12" Rectangular Adjuster Pad (1), 8" Semi-Round Bolster (1 - not pictured)





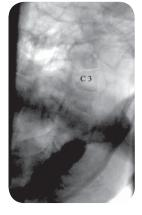
Alicia in the SPS while obtaining a C3 pillar view



Demonstrates the generous amount of space under the head/face while laying comfortably in the SPS



Lateral view of the cervical spine. The C2-3 to C7-T1 interspaces are easily visualized for all posterior approach cervical procedures.



Right C3 and C4 pillar view of Alicia. The target articular pillars are visualized for posterior approach facet/medial branch procedures.







### IN STOCK PRODUCT

Visit www.oakworksmed.com for pricing.

### PATIENT - DON

COMPONENTS USED: Platform Frame (1), Crescent Face Cushion (1), Contoured Torso Support Pad (1), Small Contoured Torso Wedge (1), 8" x 16" Rectangular Adjuster Pad (2), 8" Half Round Bolster (1 - not pictured)

NOTE: Additional adjuster pad is placed under the lumbar spine to reduce



SPS set up for Don shown here

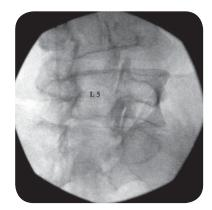




Don in the SPS while obtaining an oblique image of the lumbar spine



Lateral image of the lumbar spine



Right oblique image of the lumbar spine



AP image of the lumbar spine





### IN STOCK PRODUCT

Visit www.oakworksmed.com for pricing.

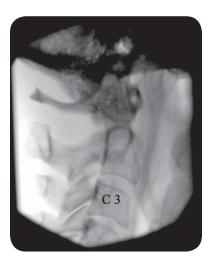
### PATIENT - MARY

COMPONENTS USED: Platform Frame (1), Crescent Face Cushion (1), Contoured Torso Support Pad (1), Small Contoured Torso Wedge (1), 7" x 12" Rectangular Adjuster Pad (1), 8" Half Round Bolster (1 - not pictured)

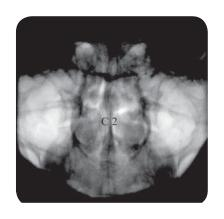




Mary in the SPS while obtaining an AP image through the C1-2 segment



Lateral image through the C1-3 segments



AP image through the C1-2 joints









### ULTRASOUND TABLES SONOGRAPHER health matters

Oakworks introduces a new line of multi-purpose ultrasound exam tables designed in alliance with Sound Ergonomics, leaders in sonographer ergonomic education.

An independent evaluation of the Oakworks ultrasound tables confirmed that this advanced series of exam tables exceed The Industry Standards for the Prevention of Work - Related Musculoskeletal Disorders in Sonography.

### Easy and quick to adjust.

Design Flexibility to pick and pay for the features you need enabling your table to be used to its full capacity.



www.oakworksmed.com















### OAKWORKS® Multi-Specialty Table

INCLUDED FEATURES
Electric Height Range: 22" - 38"
Width: Specify 30" or 27"
Trendelenburg / Reverse Tilt: ± 15°
Electric Fowler
Central Base Locking System
Hand Control (Height, Trendelenburg/Reverse, Fowler)
Foot Control (Height Only)
Manual Adjustable Foot Rest
Adjustable Access/Back Support - Right
Adjustable Access/Back Support - Left
Retractable Foot Rests (Stirrups)
Locking Casters
Paper Roll Holder
3 YEAR WARRANTY
FDA Listed cFTL Approved CF Marked

OPTIONAL FEATURES & PRICE
Side rails (2)\$600
Sliding Cardio Panel - 30" width only - Left side
Electric \$500
Manual \$N/C
Foot Control (Height & Fowler)\$265
Detachable Arm Board \$250
<u>T-Rail Adapter</u> \$100
Quick Lock Head Rest & Pad \$95
Accessory Mounting Plate (Fowler End Only) \$75
Table Extender-12" L x same width as table \$65

TOTAL BASE PRICE \$7,995

BASE TABLE P/N: USGNG33022723MTTXXCEREDRDL

### OAKWORKS® Women's Imaging Table

INCLUDED FEATURES
Electric Height Range: 22" - 38"
Width: Specify 30" or 27"
Trendelenburg / Reverse Tilt: ± 15°
Electric Fowler
Manual Adjustable Foot Rest
Hand Control (Height, Trendelenburg/Reverse, Fowler)
Adjustable Access/Back Support - Right
Retractable Foot Rests (Stirrups)
Locking Casters
Paper Roll Holder
3 YEAR WARRANTY
FDA Listed, cETL Approved, CE Marked
TOTAL BASE PRICE \$6,145

OPTIONAL FEATURES & PRICE	
Central Base Locking System	\$1000
Side rails (2)	\$600
Sliding Cardio Panel - 30" width only - Left side	
Electric	\$1200
Manual	\$700
Adjustable Access/Back Support - Left	\$700
Detachable Arm Board	\$250
Foot Control (Height & Fowler)	\$265
Foot Control (Height Only)	\$216
T-Rail Adapter	\$100
Quick Lock Head Rest & Pad	\$95
Accessory Mounting Plate (Fowler End Only)	\$75
Table Extender-12" L x same width as table	\$65

TOTAL BASE PRICE \*6,145

BASE TABLE P/N: USGNG33022723MTTXXREDR

### OAKWORKS® General 3-Section Table

INCLUDED FEATURES
Electric Height Range: 22" - 38"
Width: Specify 30" or 27"
Trendelenburg / Reverse Tilt: ± 15°
Electric Fowler
Manual Adjustable Foot Rest
Hand Control (Height, Trendelenburg/Reverse, Fowler)
Locking Casters
Paper Roll Holder
3 YEAR WARRANTY
FDA Listed, cETL Approved, CE Marked

Ce	ntral Base Locking System \$100
Sid	e rails (2)\$600
Ad	iustable Access/Back Support - Left \$700
Ad	ustable Access/Back Support-Right \$700
Ret	ractable Foot Rests (Stirrups)\$550
De	achable Arm Board\$250
Foo	ot Control (Height & Fowler)\$265
Foo	ot Control (Height Only) \$21
T-R	ail Adapter
Qυ	ick Lock Head Rest & Pad \$95
Acc	essory Mounting Plate (Fowler End Only) \$75
Tak	ole Extender-12" L x same width as table \$65

TOTAL BASE PRICE \$4,945
BASE TABLE P/N: USGNG33022723MTTXX

### OAKWORKS® General with Fowler Table

INCLUDED FEATURES
Electric Height Range: 22" - 38"
Width: Specify 30" or 27"
Trendelenburg / Reverse Tilt: ± 15°
Electric Fowler
Locking Casters
Paper Roll Holder
Hand Control (Height, Trendelenburg/Reverse, Fowler)
3 YEAR WARRANTY
FDA Listed, cETL Approved, CE Marked
Forth plantspier to con-

TOTAL BASE PRICE \$3,895 BASE TABLE P/N: USGNG23022723MTTXX	
	COTAL BASE DDICE 32 005
	CTAL DAGE FRICE 37073
BASE TABLE P/N-LISGNG23022723MTTXX	
BASE TABLE P/N. USGNG23022723MTTXX	
	A SE TARLE D /NL LISCAIC 22022722MTTYY
	ASE TABLE F/IN: USGING 230227 25MTTAX

OPTIONAL FEATURES & PRICE
Central Base Locking System \$1000
Side rails (2)\$600
Adjustable Access/Back Support - Left \$700
Adjustable Access/Back Support-Right \$700
Detachable Arm Board\$250
Foot Control (Height & Fowler)\$265
Foot Control (Height Only) \$216
T-Rail Adapter
Quick Lock Head Rest & Pad \$95
Accessory Mounting Plate (Per End ) \$75
Table Extender-12" L x same width as table \$65

### OAKWORKS® General Rectangular Top Table

INCLUDED FEATURES
Electric Height Range: 22" - 38"
Width: Specify 30" or 27"
Trendelenburg / Reverse Tilt: ± 15°
Hand Control (Height, Trendelenburg/Reverse)
Locking Casters
Paper Roll Holder
3 YEAR WARRANTY
FDA Listed, cETL Approved, CE Marked

OPTIONAL FEATURES & PRICE
Central Base Locking System \$1000
Side rails (2)\$600
Detachable Arm Board\$250
Foot Control (Height Only) \$216
T-Rail Adapter
Quick Lock Head Rest & Pad \$95
Accessory Mounting Plate (Per End ) \$75
Table Extender-12" L x same width as table \$65

### DAKWORKS MULTI-SPECIALTY







Central Base Locking System

PRODUCT SPECS

PATIENT WEIGHT	CAPACITY	600 lbs.	(272 kg.)
HEIGHT RANGE		22''- 38'' (56	6-97 cm)
WIDTH	27'' (	69 cm) or 30''	(76 cm)
LENGTH		72'' (	(183 cm)
TOP		n; Fowler - 34'' cm), Foot - 13'	
TRENDELENBURG	G/REVERSE		+15°

**PADDING** 3" (8 cm) multi-layer

**UPHOLSTERY** TerraTouch™ - over 20 colors TABLE WEIGHT 175 lbs. (80kg.)

### WARRANTY

- · Frame, Understructure, Upholstery, and Padding 3 years · Electrical & moving parts - 3 years parts, I year labor

CERTIFICATIONS FDA listed, cETL approved, CE marked

INCLUDED FEATURES: Electric fowler, Central base locking system, Hand control, Foot control, Manual adjustable foot rest, Adjustable access back support (Left & Right), Retractable foot rests (stirrups), Locking Casters, Paper roll holder

customize each table to meet every modalities requirements with 8 optional accessories. 600 lb bariatric rated lift and load capacity

Feature rich design offers the versatility to

- Twin tower design for added strength and rigidity
- Dynamic 22" to 38" adjustable height range for safe wheelchair transfer and ergonomic working heights
- **Industry leading warranty**
- Sleek base design promotes unobstructed compatibility with ultrasound equipment ensuring better ergonomic conditions for the sonographer
- Designed by leading Ergonomic Specialists and exceeds industry standards for sonography
- Trendelenburg and Reverse Trendelenburg

Made in the USA



### DAKWORKS WOMEN'S IMAGING







Adjustable Access Back Support



- Full featured 3 section table top design for all Women's Imaging ultrasound modalities with 10 optional accessories
- Designed by leading Ergonomic Specialists and exceeds industry standards for sonography
- Industry leading warranty
- Dynamic 22" to 38" adjustable height range for safe wheelchair transfer and ergonomic working heights
- · 600 lb bariatric rated lift and load capacity
- Twin tower design for added strength and rigidity
- Sleek base design promotes unobstructed compatibility with ultrasound equipment ensuring better ergonomic conditions for the sonographer
- Trendelenburg and Reverse Trendelenburg

### PRODUCT SPECS

PATIENT WEIGHT	CAPACITY	600 lbs. (272 kg.)
HEIGHT RANGE		22''- 38'' (56-97 cm)
WIDTH	27'' (6	59 cm) or 30'' (76 cm)
LENGTH		72'' (183 cm)
TOP		; Fowler - 34'' (86 cm) , cm), Foot - 13'' (33 cm)
TRENDELENBURG	/REVERSE	±15°
PADDING		3'' (8 cm) multi-layer
UPHOLSTERY	TerraT	ouch™ - over 20 colors
TABLE WEIGHT		175 lbs. (80kg.)
WARRANTY		

Frame, Understructure, Upholstery, and Padding - 3 years · Electrical & moving parts - 3 years parts, I year labor

CERTIFICATIONS FDA listed, cETL approved, CE marked

INCLUDED FEATURES: Electric fowler, Hand control, Manual adjustable foot rest, Adjustable access back support (Right), Retractable foot rests (stirrups), Locking Casters, Paper roll holder





### DAKWORKS GENERAL 3 SECTION TOP



Patient Access





Locking Casters

### PRODUCT SPECS

PATIENT WEIGHT	CAPACITY	600 lbs. (272 kg.)
HEIGHT RANGE		22''- 38'' (56-97 cm)
WIDTH	27'' (	69 cm) or 30'' (76 cm)
LENGTH		72'' (183 cm)
TOP		n; Fowler - 34'' (86 cm) , cm), Foot - 13'' (33 cm)
TRENDELENBURG	G/REVERSE	±15°
PADDING		3'' (8 cm) multi-layer
UPHOLSTERY	TerraT	ouch™ - over 20 colors
TABLE WEIGHT		175 lbs. (80kg.)
\A/APPANITY		

- · Frame, Understructure, Upholstery, and Padding 3 years · Electrical & moving parts - 3 years parts, I year labor
- CERTIFICATIONS FDA listed, cETL approved, CE marked

INCLUDED FEATURES: Electric fowler, Hand control, Manual adjustable foot rest, Locking Casters, Paper roll holder

- Three section top table with 12 optional features to customize your table
- Industry leading warranty
- Dynamic 22" to 38" adjustable height range for safe wheelchair transfer and ergonomic working heights
- 600 lb bariatric rated lift and load capacity
- · Twin tower design for added strength and rigidity
- Designed by leading Ergonomic Specialists and exceeds industry standards for sonography
- Sleek base design promotes unobstructed compatibility with ultrasound equipment ensuring better ergonomic conditions for the sonographer





### OAKWORKS GENERAL WITH FOWLER









- 2 section top table with electric adjustable fowler and II optional features to customize for your needs
- Designed by leading Ergonomic Specialists and exceeds industry standards for sonography
- Industry leading warranty
- Dynamic 22" to 38" adjustable height range for safe wheelchair transfer and ergonomic working heights
- 600 lb bariatric rated lift and load capacity
- Twin tower design for added strength and rigidity
- Sleek base design promotes unobstructed compatibility with ultrasound equipment ensuring better ergonomic conditions for the sonographer

### PRODUCT SPECS

PATIENT WEIGHT	CAPACITY	600 lbs.	(2/2 kg.)
HEIGHT RANGE		22''- 38'' (5	6-97 cm)
WIDTH	27'' (69	cm) or 30'	(76 cm)
LENGTH	Fowler - 34'' (86 cm	n), Seat - 38'' (	(97 cm)
TRENDELENBURG	G/REVERSE		±15°
PADDING		3'' (8 cm) r	nulti-layer
UPHOLSTERY	TerraToi	uch™ - over	20 colors
TABLE WEIGHT		175 lt	os. (80kg.)

### WARRANTY

· Frame, Understructure, Upholstery, and Padding - 3 years · Electrical & moving parts - 3 years parts, I year labor

CERTIFICATIONS FDA listed, cETL approved, CE marked

INCLUDED FEATURES: Electric fowler, Hand control, Locking Casters, Paper roll holder







Trendelenburg/Reverse





22" - 38" Height Range

### PRODUCT SPECS

PATIENT WEIGHT C	APACITY	600 lbs.	(272 kg.)
HEIGHT RANGE		22''- 38'' (5	6-97 cm)
WIDTH	27'' (69	em) or 30''	(76 cm)
LENGTH	Rectangular	top - 72'' (1	83 cm)
TRENDELENBURG,	/REVERSE		±15°
PADDING		3'' (8 cm) n	nulti-layer
UPHOLSTERY	TerraTo	uch™ - over	20 colors
TABLE WEIGHT		175 lt	os. (80kg.)
WARRANTY			

- · Frame, Understructure, Upholstery, and Padding 3 years · Electrical & moving parts - 3 years parts, 1 year labor
- CERTIFICATIONS FDA listed, cETL approved, CE marked

INCLUDED FEATURES: Hand control, Locking Casters, Paper roll holder

- One section top tables with 13 optional features to customize your needs
- Designed by leading Ergonomic Specialists and exceeds industry standards for sonography
- Industry leading warranty
- Dynamic 22" to 38" adjustable height range for safe wheelchair transfer and ergonomic working heights
- 600 lb bariatric rated lift and load capacity
- Twin tower design for added strength and rigidity
- Sleek base design promotes unobstructed compatibility with ultrasound equipment ensuring better ergonomic conditions for the sonographer







### OAKWORKS® Echocardiography Table

INCLUDED FEATURES	OPTIONAL FEATURES & PRICE
Electric Height Range: 22" - 38"	Central Base Locking System
Width: 30" only	Side rails (2)\$600
Trendelenburg / Reverse Tilt: ± 15°	Sliding Cardio Panel - Electric Upgrade \$500
Electric Fowler	Foot Control (Height & Fowler)\$265
Hand Control (All movements)	Foot Control (Height Only) \$216
Adjustable Access/Back Support - Right	Detachable Arm Board \$250
Sliding Cardio Panel - Left side - Manual	T-Rail Adapter
Locking Casters	Quick Lock Head Rest & Pad \$95
Paper Roll Holder	Accessory Mounting Plate (Per end)\$75
3 YEAR WARRANTY	Table Extender-12" L x same width as table \$65
FDA Listed, cETL Approved, CE Marked	

TOTAL BASE PRICE

BASE TABLE P/N: USGNG23022723MTTXXDRMC



### OAKWORKS® Vascular Table with Fowler

INCLUDED FEATURES
Electric Height Range: 23" - 40"
Width: Specify 30" or 27"
Trendelenburg: 15°
Reverse Trendelenburg: $40^{\circ}$ + Electric Fowler = $70^{\circ}$
Electric Fowler
Integrated Foot Board (split, drop away)
Locking Casters
Patient Restraint Strap
Side Rails (2)
Hand Control (All movements)
Paper Roll Holder
3 YEAR WARRANTY
FDA Listed, cETL Approved, CE Marked
TOTAL DACE DDICE

TOTAL BASE PRICE

64,445

BASE TABLE P/N: USGNV23023723MTTXXHA2S





### OAKWORKS® Vascular Table without Fowler

INCLUDED FEATURES
Electric Height Range: 23" - 40"
Width: Specify 30" or 27"
Trendelenburg: 15°
Reverse Trendelenburg: 40°
Integrated Foot Board (split, drop away)
Locking Casters
Patient Restraint Strap
Side Rails (2)
Hand Control (All movements)
Paper Roll Holder
3 YEAR WARRANTY
FDA Listed, cETL Approved, CE Marked
TOTAL BASE PRICE

TOTAL BASE PRICE \$5,345 BASE TABLE P/N: USGNV13023723MTTXXHA2S

OPTIONAL FEATURES & PRICE
Central Base Locking System\$1000
Detachable Arm Board\$250
Foot Control (Height Only) \$216
T-Rail Adapter
Quick Lock Head Rest & Pad
Accessory Mounting Plate (Head End Only)\$75
Table Extender-12" L x same width as table \$65





### OAKWORKS ECHOCARDIOGRAPHY TABLE



Adjustable Access/Back Support





Sliding Cardio Panel opens as wide as 15" (38 cm)

### PRODUCT SPECS

PATIENT WEIGHT	T CAPACITY	600 lbs. (272 kg.)
HEIGHT RANGE		22''- 38'' (56-97 cm)
WIDTH		30'' (76 cm)
LENGTH	Fowler - 34'' (86	cm), Seat - 38'' (97 cm)
TRENDELENBU	RG/REVERSE	±15°
PADDING		3'' (8 cm) multi-layer
UPHOLSTERY	TerraT	ouch™ - over 20 colors

### WARRANTY

TABLE WEIGHT

· Frame, Understructure, Upholstery, and Padding - 3 years · Electrical & moving parts - 3 years parts, I year labor

175 lbs. (80kg.)

CERTIFICATIONS FDA listed, cETL approved, CE marked

INCLUDED FEATURES: Electric Fowler, Adjustable Access/Back Support - Right, Sliding Cardio Panel - Manual, Hand control, Locking Casters, Paper roll holder

- Sliding cardio panel allows you to adjust the opening to the size you need.
- Electric or manual sliding cardiac panel opens as wide as 15" (38 cm). Great for left or right handed scanning.
- Tall patients now fit on the table using an extender making the table 84 inches long
- Dynamic 22" to 38" adjustable height range promotes safe wheelchair transfer and ergonomic working heights for both echocardiograms and stress echo.
- Easily adapted for vascular and cardiac applications.
- Dual tower design for added strength and rigidity allowing a 600 pound lift/load capacity.





### OAKWORKS VASCULAR TABLE

WITH FOWI FR

Easy hand control adjustments up to 70° reverse Trendelenburg





At last a reflux table designed by vascular technologists and ergonomists!

- Dual towers & electric fowler makes 70° reverse Trendelenburg a reality.
- Effective standing and full weight bearing foot boards.
- No more sitting on the floor to scan.
- Split drop foot board makes non-weight bearing scans safe and easy.
- Elevate the upright table to reduce/prevent technologist bending to reach lower extremity veins.
- Head rest and pad for carotid studies provides comfort and access for patient and sonographer.



### Made in the USA with US & imported parts

### PRODUCT SPECS

REVERSE TRENDELENBURG

PATIENT WEIGHT CAPACITY 600 lbs. (272 kg.)
HEIGHT RANGE 23"- 40" (58-102 cm)

WIDTH 27" (69 cm) or 30" (76 cm)

LENGTH Fowler - 34" (86 cm), Seat - 38" (97 cm)
TRENDELENBURG 15°

PADDING 3" (8 cm) multi-layer

up to  $70^{\circ}$ 

7 (0 cm) maid layer

UPHOLSTERY TerraTouch™ - over 20 colors

TABLE WEIGHT 175 lbs. (80kg.)

### WARRANTY

· Frame, Understructure, Upholstery, and Padding - 3 years · Electrical & moving parts - 3 years parts, I year labor

CERTIFICATIONS FDA listed, cETL approved, CE marked

INCLUDED FEATURES: Electric Fowler, Integrated Foot Board (split, drop away), Patient Restraint Strap, Side Rails (2), Hand Control (All movements), Locking Casters, Paper Roll Holder

### OAKWORKS VASCULAR TABLE

WITHOUT FOWLER



Integrated Foot Board 2" or 4" position and easy drop away.









### PRODUCT SPECS

PATIENT WEIGHT CA	APACITY	600 lbs.	(272 kg.)
HEIGHT RANGE		23"- 40" (58-	102 cm)
WIDTH	27'' (6	9 cm) or 30''	(76 cm)
LENGTH	Rectangular	top - 72'' (18	3 cm)
TRENDELENBURG			15°
REVERSE TRENDELE	NBURG		40°
PADDING		3" (8 cm) m	ulti-layer
UPHOLSTERY	TerraTo	ouch™ - over 2	20 colors
TABLE WEIGHT		175 lb:	s. (80kg.)
\			

### WARRANTY

· Frame, Understructure, Upholstery, and Padding - 3 years · Electrical & moving parts - 3 years parts, I year labor

CERTIFICATIONS FDA listed, cETL approved, CE marked

INCLUDED FEATURES: Integrated Foot Board (split, drop away), Patient Restraint Strap, Side Rails (2), Hand Control (All movements), Locking Casters, Paper Roll Holder

### All the ergonomic bells and whistles for the best price

- Dynamic 23" to 40" adjustable height range for safe wheelchair transfer and ergonomic working heights.
- Industry leading warranty.
- Dual tower design for added strength and rigidity, allowing a 600 pound lift/load capacity.
- Designed to exceed the Industry Standards for Sonography.
- Plenty of room for your legs under the table.
- Paper roll that does not interfere with leg access.





### FEATURES · OPTIONS · ACCESSORIES

### ADJUSTABLE ACCESS BACK SUPPORT

Adjustable back support with locking angles for optimal positioning of the patient. Easily adjustable with one hand.

Left  $\mathcal{E}$  right sides available. See page 18 for details. Right side is standard on Oakworks Echocardiography table.







### RETRACTABLE FOOT RESTS

Adjust the foot rests to a wide range of angles and lengths to accommodate any patient or procedure. Store inside the table out of the way when not in use.

See page 18 for availability.





### T-RAIL ADAPTER

Can be attached at any of four locations on the table, allowing the use of any t-rail attachable accessory.

Available on any Oakworks Ultrasound table.



### DETACHABLE ARM BOARD

This product can be used on any of Oakworks ultrasound tables with a T-Rail Adapter and can support a variety of positioning configurations.







### SLIDING CARDIO PANEL

The sliding cardio panel allows you to adjust the opening to the size you need, up to 15" (38 cm). Great for left or right handed scanning.

Available in manual or electric adjustment options.

Manual version is standard on Oakworks Echocardiography table; optional on Multi-Specialty, Women's Imaging, and Vascular table with Fowler. Electric adjustment (available on select tables) is an additional charge.

Available on 30" width tables only.



### ACCESSORY MOUNTING PLATE

Add a face rest or table extender to your table with the accessory mounting plate.

Available on the fowler end only of 3 section tops.

Available on either or both ends of the 2 section fowler or rectangular ultrasound tables.



### QUICK LOCK HEAD REST & PAD

Fully adjustable, the double articulating frame ensures a perfect fit for any treatment. Helps to position the head and neck during treatment.

Available for any table with an Accessory Mounting Plate.



### TABLE EXTENDER

Lengthens the table by 12" allowing for access to the patient's neck for cartoid artery exams and thyroid exams.

Available for any table with an Accessory Mounting Plate.







### SIDE RAILS

Increase stability and security for your clients with a set of side rails. Easily tuck out of the way when not in use.

Standard feature on Oakworks Vascular tables. Optional on all other Oakworks Ultrasound tables.



### CENTRAL BASE LOCKING SYSTEM

Easily secure your table into place with the central base locking system. Safely unlock the system to move your table with ease.

Standard feature on the Multi-Specialty table. Optional on all other Oakworks Ultrasound tables.



### PAPER ROLL HOLDER

The unique paper roll holder features the ability to fold it out of the way when not in use. It is a standard feature on every table. Paper not included.





### FOOT CONTROLS

### HEIGHT ONLY

Select the foot control that will control the height range of your table.

### HEIGHT & FOWLER


Select the foot control that will control the height range as well as the electric fowler of your table.

See page 18 & 24 for availability.









### STOOLS

- Durable and comfortable
- Support 300 lbs.
- Simple pneumatic height adjustments

... PLUS all Stools are covered by our 2 Year Warranty!





### STOOLS

### STOOLS

### IN STOCK PRODUCT

Visit www.oakworksmed.com for pricing.

### PROFESSIONAL STOOLS



PROFESSIONAL STOOL with SADDLE SEAT

All TerraTouch™ Colors Low Height: 19"- 25" High Height: 22"- 29"



PROFESSIONAL STOOL

All TerraTouch™ Colors Low Height: 18"- 24" High Height: 21"- 28"



PROFESSIONAL STOOL with BACKREST

All TerraTouch™ Colors Low Height: 18"- 24" High Height: 21"- 28"



PROFESSIONAL STOOL with SADDLE SEAT and FOOT REST

All TerraTouch™ Colors Height Range: 24"- 30"



PROFESSIONAL STOOL with FOOT REST

All TerraTouch™ Colors Height Range: 23"- 29"



PROFESSIONAL STOOL with BACKREST and FOOT REST

All TerraTouch™ Colors Height Range: 23"- 29"





PREMIUM STOOL with SADDLE SEAT

All TerraTouch™ Colors Low Height: 19"- 25" High Height: 22"- 29"



PREMIUM STOOL

All TerraTouch™ Colors Low Height: 18"- 24" High Height: 20"- 28"



PREMIUM STOOL with BACKREST

All TerraTouch™ Colors Low Height: 18"- 24" High Height: 20"- 28"

### BASIC STOOL



**BASIC STOOL** 

Colors: Black, Heron or Ruby ONLY Height Range: 18"- 24"

Made in China

- Durable and comfortable
- Support 300 lbs.
- Simple pneumatic height adjustments

... PLUS all Stools are covered by our 2 Year Warranty!





### **UPHOLSTERY**

### **UPHOLSTERY**

### TERRATOUCH™ UPHOLSTERY PVC FREE & Latex FREE!



TerraTouch<sup>TM</sup> has been tested and found acceptable to be used with the following medical disinfectants: Protex, MadaCide - FD, MadaWipe - FDN, Accel - Virox

Oakworks C-Arm Imaging Tables & the Spine Positioning System are upholstered in TerraTouch<sup>TM</sup> Coal.

The Ultrasound tables and Stools can be upholstered in any color.







Since its inception over 30 years ago, OAKWORKS® has maintained a strong commitment to environmental wellness and making products in the US. Our business model relies heavily on ensuring sustainable resources both natural and workforce-related. We have a proactive plan that addresses both aspects of sustainability to ensure we are doing our part to preserve the health of our planet and the wellbeing of our employees. For more information please visit our web site www.oakworks.com.

"It is the policy of Oakworks® to take every step necessary to warrant that every product or service we supply conforms to our products' specifications so that we can meet or exceed our customers' expectations. We shall engage in a continuous effort to maintain the effectiveness of the Oakworks® Quality Management System - involving everyone associated with the organization, including production, research & development, sales & marketing, administrative personnel, as well as our suppliers."





Please call for details regarding OAKWORKS® FSC® approved products



**GLOBAL COOLING BUSINESS** PLANT-A-TREE PARTNER

Linda Riach Jeffrey Riach